

**Black Theatre Live:** 

**Evaluation Report:** 

Appendix Two

Macbeth audience survey

Venus Lee, Research Assistant
June 2015



## Contents

About this report	2
Background	2
Methodology	2
Sample size and margins of error	2
Demographics	3
Gender	3
Age	3
Ethnicity	4
Disability	4
Theatre experience	5
Previous visits	5
Motivations for visiting	6
Likelihood to recommend	7
Visit group	8
Information sources	9
Experience ratings	10
Arts attendance	12
PAME productions	12

## About this report

#### **Background**

This report follows surveying carried out for Black Theatre Live between 19<sup>th</sup> March and 28<sup>th</sup> April 2015, covering Tara Arts' Black Theatre Live tour of *Macbeth*.

#### Methodology

Each theatre to which Macbeth was touring were asked to invite bookers of the play to complete a short e-survey about their visit, information sources, demographics, etc.

Of the seven venues to which Macbeth toured, three received responses to the survey.

Additionally, Queens Hall Arts conducted an independent survey, where a small number of questions were the same. Where applicable, these responses have been added to the total.

Poole Lighthouse and Theatre Royal Margate used a survey conducted by Kings College London students. These have not been incorporated.

#### Sample size and margins of error

The total sample size for the visitor survey was 91, giving an overall margin of error of  $\pm 10\%$  at the 95% confidence level. These margins of error are larger for questions which fewer respondents answered, and smaller where results deviate from 50%.

Because of the low sample size, it is advised that percentages are used as an indicative guide only.

**Comment (ALP)**: What can at the moment be surmised is that the Macbeth attenders who responded are strong theatre- and cinema-goers, mainly in the upper age brackets (45 and upwards), relatively regular attenders at the venues in question and inclined to look for entertainment as a prime factor in their theatregoing. The main prompt to attendance was some form of communication from the venue.

Almost a quarter of respondents self-identified as non-white -British. They were overall very happy (97%) with the quality of the performance and the value for money of the ticket price; 95% would recommend this production to friends and 89% had a good overall impression of the general atmosphere and provision of the venue.

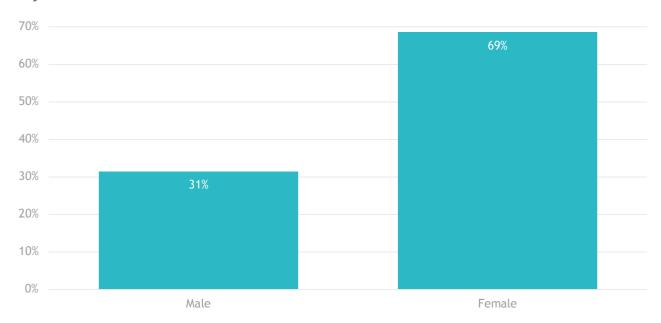
96% of respondents felt that BAME productions add value to the venue and their area, 90% would like to see more such productions and 88% say they would attend more such work if available.

These endorsements need to be qualified by the fact that those who answered the surveys were generally adult, regular theatregoers with an existing relationship with the venue, hence the recommendation that more face-to-face surveys are carried out next season (see *Next Steps* document).

# Demographics

#### Gender

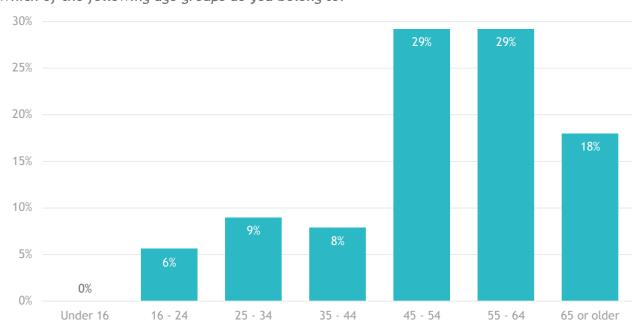
Are you...



Base: All respondents: 89

Age

Which of the following age groups do you belong to?

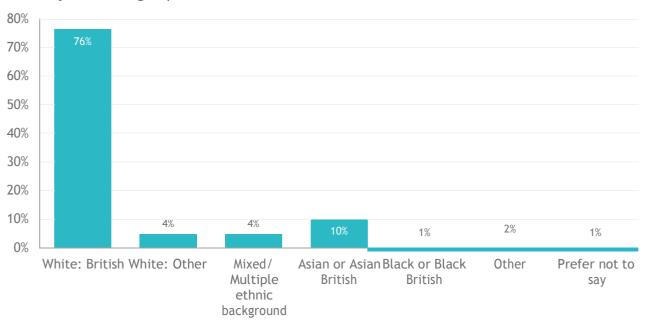


Base: All respondents: 89



#### **Ethnicity**

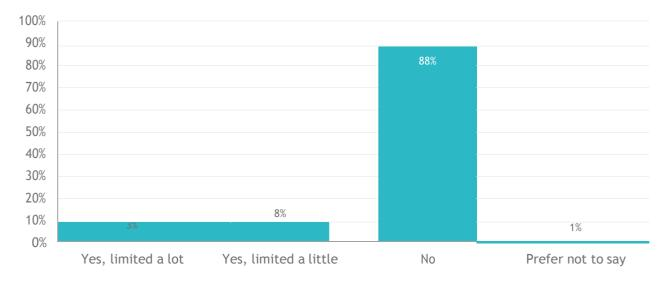
What is your ethnic group?



Base: All respondents: 89

#### **Disability**

Are your day-to-day activities limited because of a health problem or disability which has lasted, or is expected to last, at least 12 months?

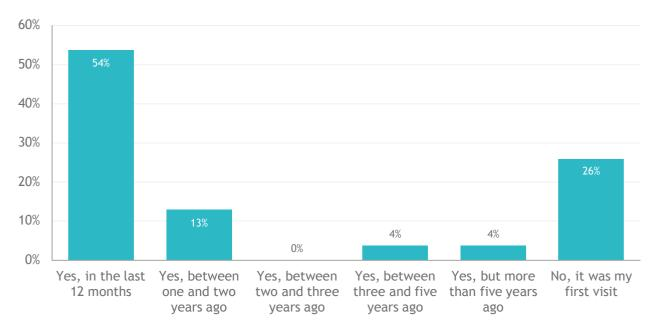


Base: All respondents: 89

# Theatre experience

#### **Previous visits**

Before your recent visit, had you attended [VENUE]?



Base: All respondents, excluding QHA: 54

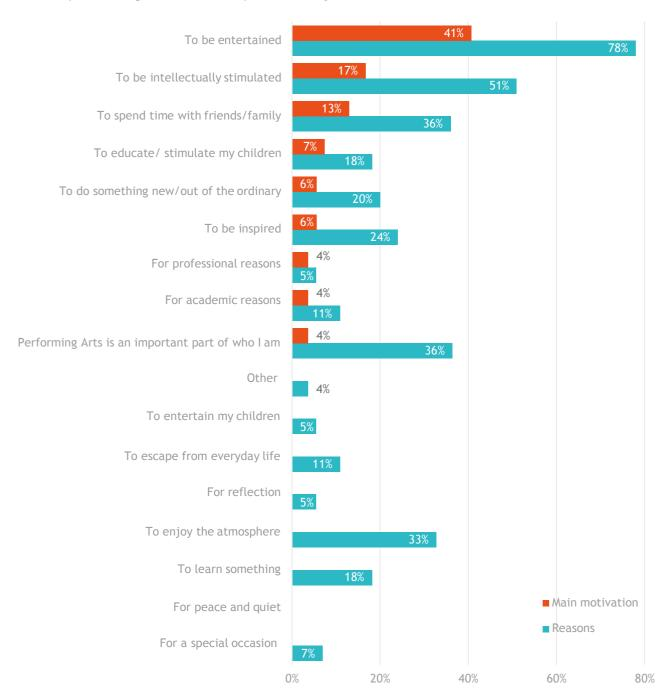
Including your recent visit, how many times have you visited [VENUE] in the last 12 months?

	Times visited in the past 12 months
Mean	4.76
Minimum	1
Maximum	30

Base: All respondents, excluding QHA: 55

#### Motivations for visiting

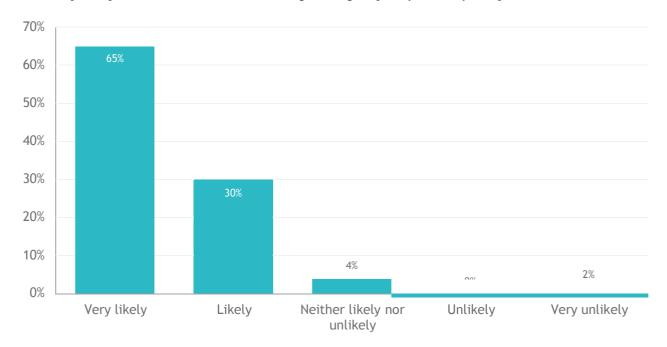
Still thinking about your most recent visit to [VENUE]; which of the following describe your reasons for visiting? / And which of these was your main motivation?



Base: All respondents, excluding QHA: 55 and 54

### Likelihood to recommend

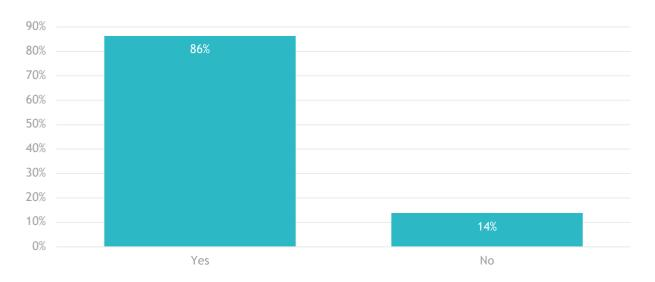
How likely are you to recommend a visit to [VENUE] to your friends/family?



Base: All respondents, excluding QHA: 54

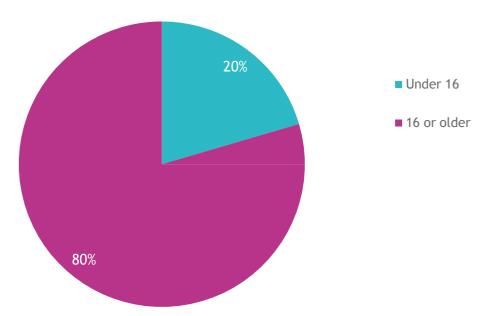
# Visit group

Did you visit with other people?



Base: All respondents, excluding QHA: 51

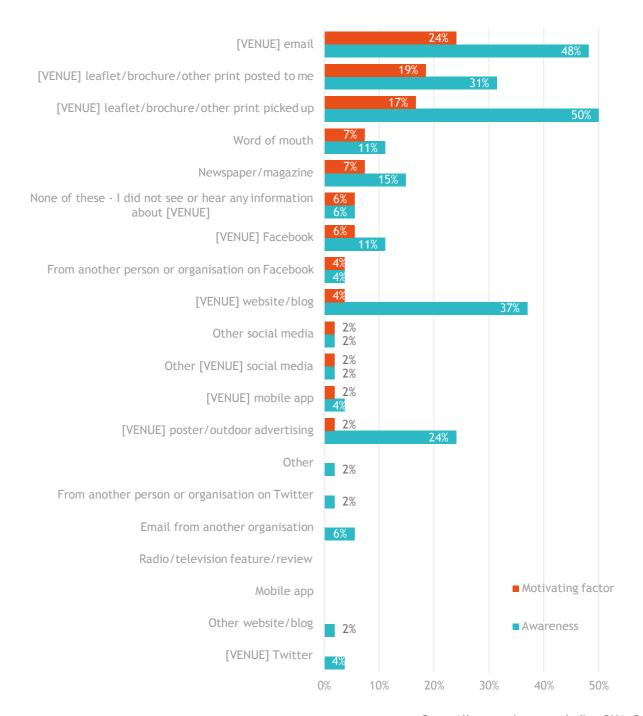
(Of those who were visiting with other people) How many of those you visited with were aged...



Base: All who were visiting with other people: 44

### Information sources

Which of the following had you seen or heard before your most recent visit to [VENUE]? / And which of these gave you the strongest encouragement to visit?

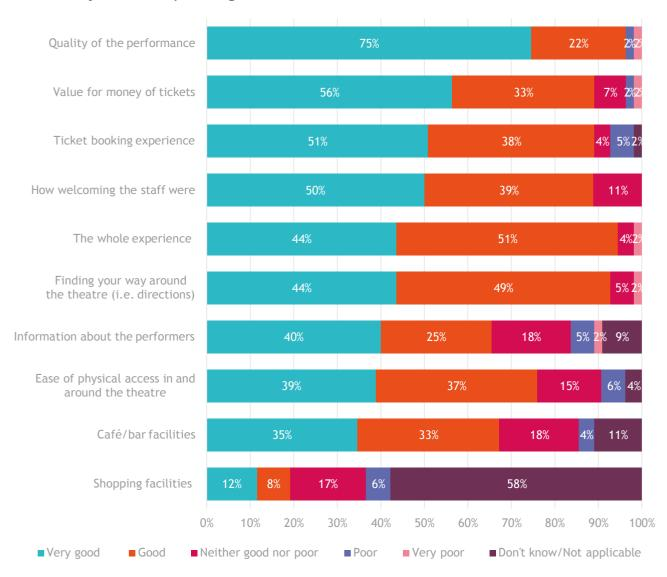


Base: All respondents, excluding QHA: 54

The single 'Other website/blog' specified was *The Globe* whilst 'Newspapers/magazines' mentioned were *Newham magazine*, *Newham Recorder*, *Evening Standard*, *Newham News*, *Derby Telegraph* and *The Guardian*.

## **Experience ratings**

How would you rate the following?



Base: All respondents, excluding QHA: 55, 55, 55, 55, 55, 55, 55, 55, 52

(If ticked 'Poor' or 'Very poor') What could we do to improve anything you rated poorly?

Didn't see a programme for sale anywhere until after the performance.

Better delivery - words mispronounced & gabbled, some actors just speaking lines.

Costumes, apart from witches, were dull & didn't help tell the story. Casting - a very passionless Lady Macbeth.



Is there anything else you would like to say about your visit?

Overall, comments were positive, the set design and actors were particularly well received.

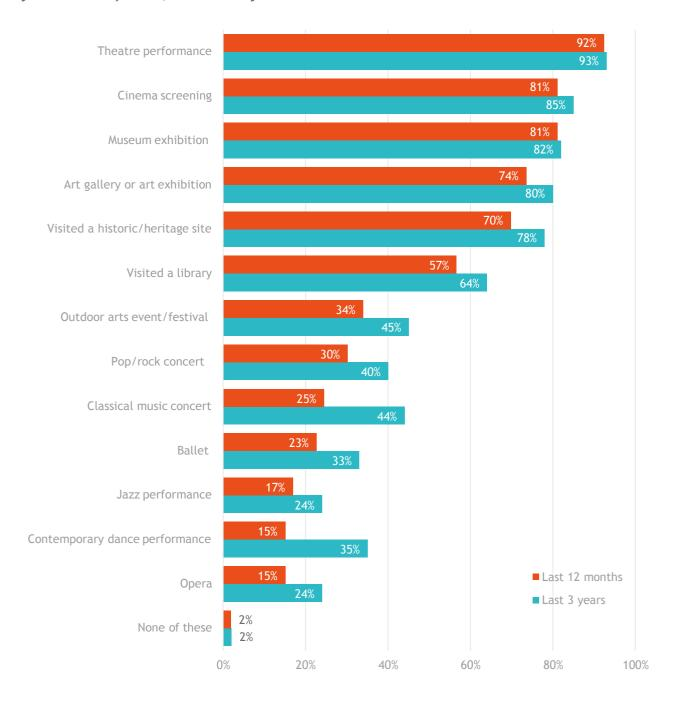
The performance was superb. We especially enjoyed the way the onstage musician added to the atmosphere. Loved the hejira, fight scenes, humour, intensity. Loved some of the theatrical creepiness, e.g. the dead boy walking off stage, the cloth in front of Lady Macbeth, Banquo's ghost. Please let the cast and director know how much we enjoyed it!!

Enjoyed the music, movement and well-choreographed fight scenes in the production. Felt that some of the furniture should have been removed from the stage at certain points. Some of the diction not too clear. The use of just 9 actors for all the characters was at times confusing but overall a good performance.



## Arts attendance

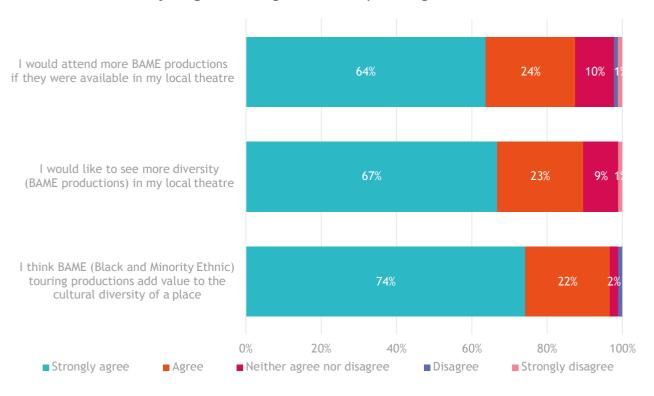
Which of the following types of arts/heritage events have you attended within the last three years? / And of these, which have you attended in the last 12 months?



Base: All respondents, excluding QHA: 55, 53

# BAME productions

To what extent would you agree or disagree with the following statements?



Base: All respondents: 89, 87, 88

## Contacts

#### **London Office**

2nd Floor, Rich Mix 35-47 Bethnal Green Road London E1 6LA T 020 7407 4625

#### **Manchester Office**

Green Fish Resource Centre 46-50 Oldham Street Northern Quarter Manchester M4 1LE T 0161 234 2955

hello@theaudienceagency.org

www.theaudienceagency.org

Registered in England & Wales 8117915 Registered Charity No. 1149979